

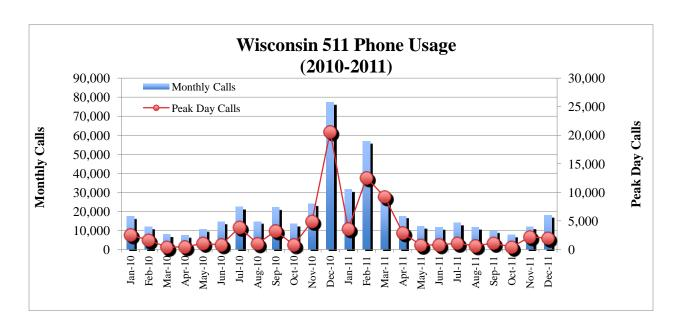
Wisconsin 511 Traveler Information

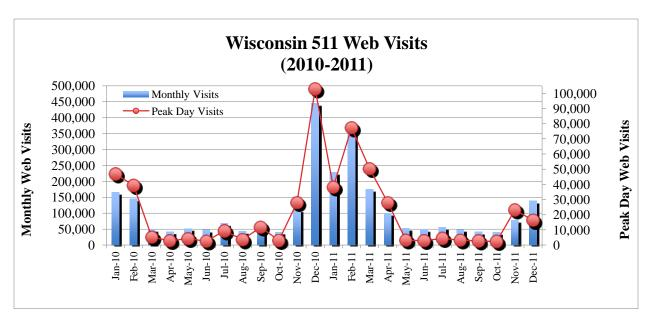


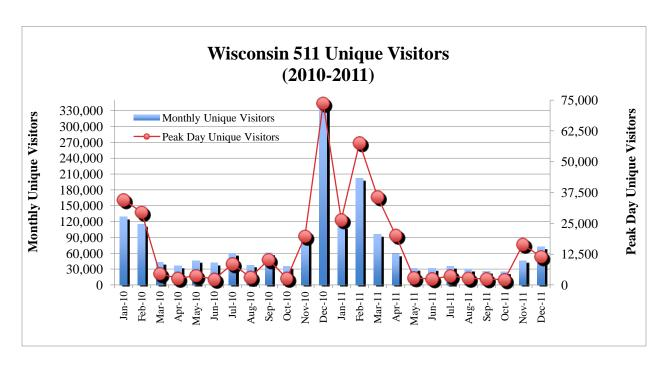
2011 Annual Usage Summary January 3, 2012

Overall to-date Summary

- 36 months of operation
- 1,016,603 total calls the 1 Million mark was passed on December 3, 2012
- 3,627,527 total web visits
- 2,240,850 total unique visitors
- Additional enhancements are ongoing
- 511 projects website effort underway (2010-2012 timeline)





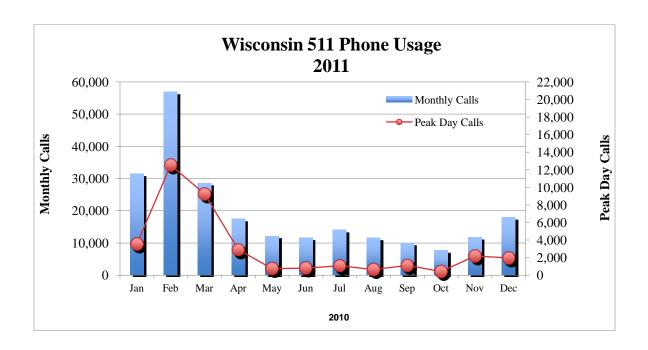


2010 Summary

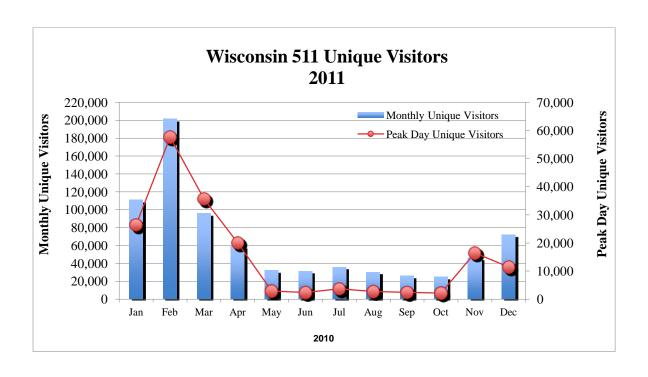
- 243,730 calls; December 12 was the peak day with 20,569 calls
- 1,282,805 web visits; December 12 was the peak day with 102,792 total web visits
- 1,029,718 unique visitors; December 12 was the peak day with 73,749 unique visitors

2011 Performance

Monthly Summary

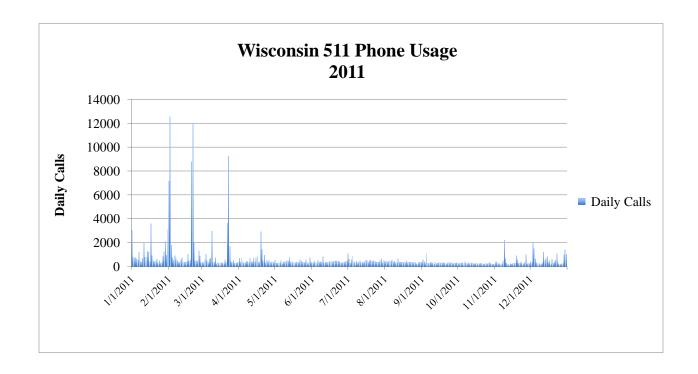


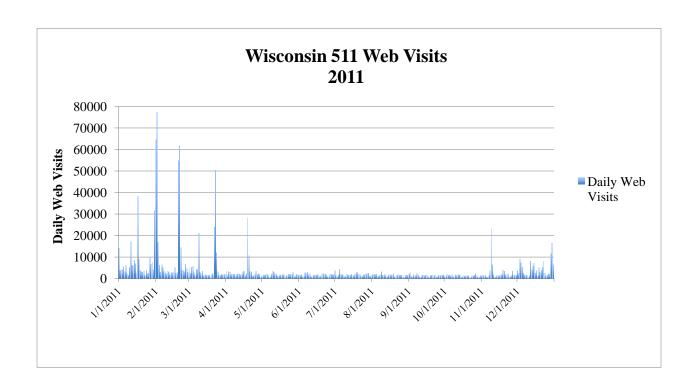


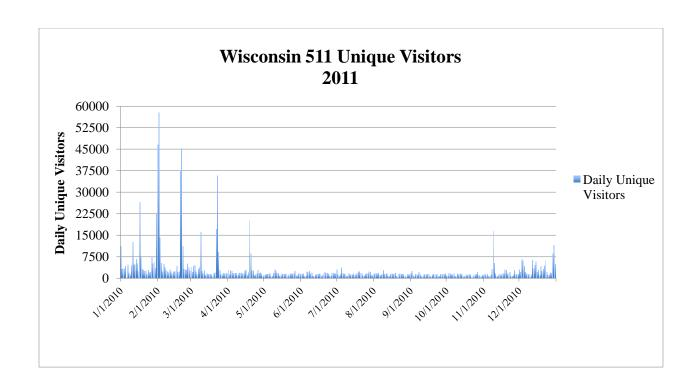


2011 Performance

Daily Summary

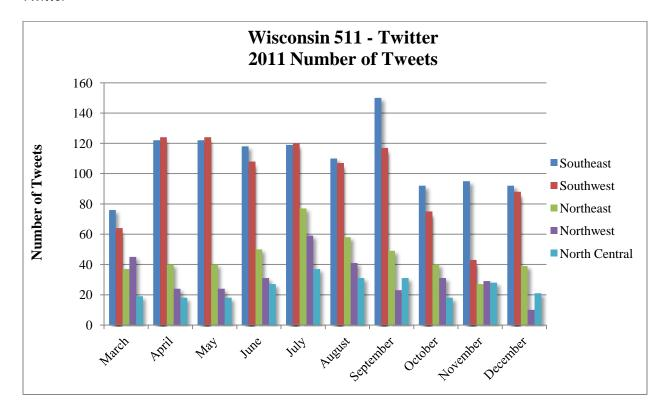


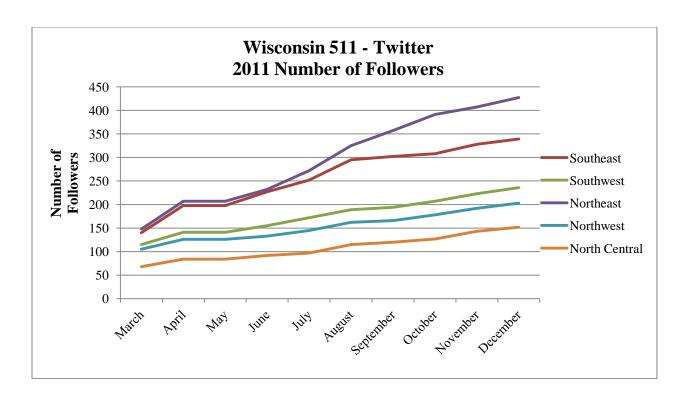




2011 Performance

Twitter





2011 Overall Performance

- 231,671 calls; February 2 was the peak day with 12,552 calls
- 1,378,945 web visits; February 2 was the peak day with 77,356 web visits
- 767,027 unique visitors; February 2 was the peak day with 57,623 unique visitors
- Wisconsin 511 twitter was launched in March 2011, and there was a total of 3,088 tweets by the end of the year; Southeast region had a total of 1,096
- The number of twitter followers is 1,357; Northeast region has 427 followers
- A constant snow event between January 10th-17th produced a combined total of 10,684 calls and 91,038 web visits; January 17th was the peak day with 3,574 calls and 38,171 web visits
- January 31st was the first day of a major blizzard that hit southeast Wisconsin resulting in 3,098 calls and 31,524 web visits
- During the blizzard between February 1st and 2nd the system had a total of 19,696 calls and 141,985 web visits combined; February 2nd was the peak day during this event and the peak day of the year with 12,552 calls and 77,356 web visits
- A snow/ice storm during February 20th and 21st produced a total of 20,775 calls and 116,666 web visits combined; February 21st was the peak day during this event with 12,016 calls and 61,849 web visits
- During a snowstorm on March 9th the system received a total of 2,953 calls and 21,095 web visits
- A snow/ice storm between March 22nd and 24th produced a total of 14,564 calls and 86,322 web visits combined; March 23rd was the peak day of this with a total of 9,241 calls and 50,300 web visits
- Poor winter driving conditions on April 19th-20th generated a total of 4,322 calls and 38,505 web visits those two days
- A grass fire along the Beltline generated 3,337 web visits on May 10th
- As a result of the July 4th holiday weekend, Friday, July 1st had a total of 1,072 calls and Tuesday, July 5th had 4,298 web visits
- September 5th (Labor Day) had 1,115 calls while September 8th had 2,549 web visits, although no significant events were reported

- The winter storm on November 9th, generated 2,193 calls and 23,092 web visits, both resulting as the peaks for the month
- The holiday weekend between November 23rd and November 27th generated a total of 2,128 calls and 8,881 web visits; November 27th had a total of 997 calls and 3,446 web visits
- A winter storm on the weekend between December 3rd and the 4th, generated 3,460 calls and 16,515 web visits; December 3rd had 1,974 calls resulting in the month's peak
- The 1 million calls milestone was reached on December 3rd during the event
- The holiday weekend between December 30th and the 31st had a total of 2,416 calls and 22,801 web visits; December 30th had 16,351 web visits resulting the month's peak